

**GUIDE OPTIONS** 

### **FEATURES**

### **GUIDE TYPE FOR MODEL 880**

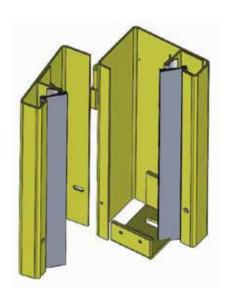
- High strength, impact-resistant steel construction
- Hinged guide
- Full-length weather seals
- Standard powder coat color: Safety Yellow



### **FEATURES**

### **GUIDE TYPE FOR MODEL 881**

- High strength, impact-resistant steel construction
- Hinged guide
- Full-length UHMW wear strips
- Full-length weather seals
- Standard powder coat color: Safety Yellow



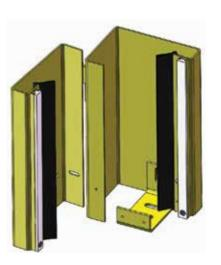


**GUIDE OPTIONS** 

## **FEATURES**

### **GUIDE TYPE FOR MODEL 882**

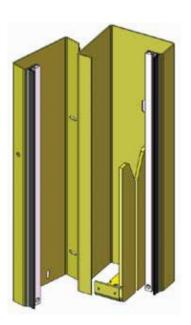
- High strength, impact-resistant steel construction
- · Hinged guide
- Full-length UHMW wear strips
- Full-length weather seals
- Standard powder coat color: Safety Yellow



### **FEATURES**

### **GUIDE TYPE FOR MODEL 883**

- High strength, impact-resistant steel construction
- Hinged guide
- Full-length UHMW wear strips
- Full-length weather seals
- Full-length wind bar
- Bottom wind stop plate
- Standard powder coat color: Safety Yellow



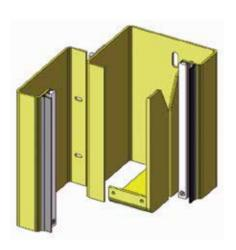


**GUIDE OPTIONS** 

#### **FEATURES**

#### **GUIDE TYPE FOR MODEL 884**

- Heavy duty 0.188" thick impact-resistant steel construction
- Hinged guide
- Full-length UHMW wear strips
- · Full-length weather seal
- Full-length wind bar
- Bottom wind stop plate
- Standard powder coat color: Safety Yellow



### **FEATURES**

### **GUIDE TYPE FOR MODEL 885**

- Heavy duty 6"x 6"x 3/8" wall and front angles, constructed of high strength, impact-resistant steel construction
- Flexible breakaway middle angle
- Obstruction detection (photo eye) shield
- Standard powder coat color: Safety Yellow



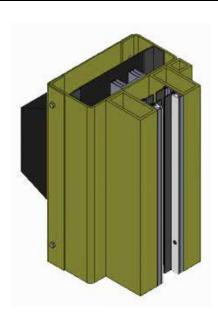


**GUIDE OPTIONS** 

#### **FEATURES**

#### **GUIDE TYPE FOR MODEL 887**

- Heavy-duty steel guide for mounting with fiberglass to ensure a thermal barrier in the opening
- Patent-pending recirculating guide heating system
- Standard powder coat: Safety Yellow
- Integrated photo eyes
- Quad brush seals
- Designed to allow curtain breakaway in both directions



### **FEATURES**

### **GUIDE TYPE FOR MODEL 888 AND 889**

- Heavy-duty 0.188" thick impact-resistant steel construction
- Structural steel roller track within steel exterior
- Integrated safety light curtain
- Hinged guide
- Full-length weather seals
- Bottom wind stop plate
- Standard powder coat color: Silver

